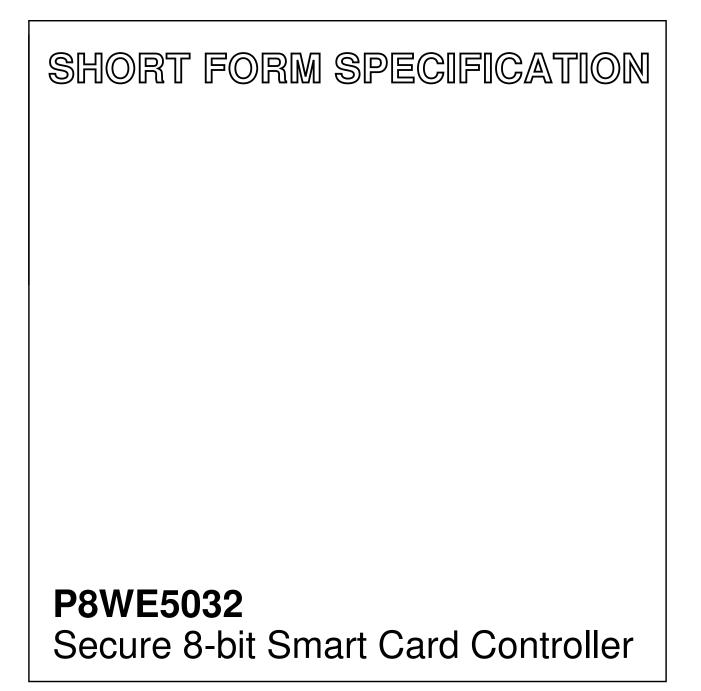
INTEGRATED CIRCUITS



Short Form Specification Revision 1.0

July 2000



PHILIPS

P8WE5032

CONTENTS

1	DESCRIPTION	3
2	BLOCK DIAGRAM	4
3	FEATURES	5
	FAMILY STANDARD FEATURES	
	SECURITY FEATURES	
	PRODUCT SPECIFIC FEATURES	
3.4	SUPPORT	5
4	ORDERING INFORMATION	6
5	PINNING INFORMATION	6
5.1	Smart Card contacts	6

Note: Specification may be changed without further notice.

P8WE5032

1 DESCRIPTION

The P8WE5032 is a single chip secured 8-bit microcontroller, manufactured in a most advanced CMOS process. It is specifically designed for secured conditional access applications and transactions in smart card environments or other security applications.

As a member of the Philips Smart Card Controller family the P8WE5032 provides enhanced security features, which make the device suited for most high-end safeguarded applications, and is designed for embedding into chip cards according to ISO 7816.

To provide the highest possible degree of protection against hostile attacks the Philips Smart Card Controllers are designed for security which requires continuous ever ongoing improvements. Philips is committed to this policy. Special attention was drawn to the design of the security architecture, in order to achieve the high degree of protection against fraudulent attacks. Each security measure is designed to act as an integral part of the complete system in order to strengthen the design as a whole. The security measures are solely controlled by hardware and do not allow for software guided exceptions.

The P8WE5032 is a derivative of the 80C51 microcontroller family and has the same instruction set as the 80C51. The device includes 32 KBytes of ROM, 2304 bytes RAM (Data Memory) and 32 KBytes of EEPROM. The EEPROM features a data memory and a program memory usage mode. The non-volatile memory consists of high reliability memory cells to guarantee data integrity. This is especially important when the EEPROM is used as program memory.

The integrated co-processor Fame *X* accelerates the encipherment for Public Key encryption algorithms. This widens the field of applications for this device, since it can be used as tamper-resistant security tool for secured and authentic communication in open networks.

The Triple-DES co-processor speeds up the calculation time for DES3 encryption by about three orders of magnitude compared to software solutions. Also single DES operations are supported.

Bi-directional communication with the device can be performed through three serial interface I/Os according to ISO standard 7816-3. The I/Os are under full control of the application software in order to allow for conditional controlled access to the different internal memories.

Further functionality is provided by two 16-bit timers and five vectorized interrupts from the I/Os, timers, EEPROM and Fame*X* co-processor.

On-chip hardware is software controlled via Special Function Registers (SFRs). Their function and usage is described in the respective sections of the specification as the SFRs are correlated to the activities of the CPU, Interrupt, I/O, EEPROM, Timers, etc.

The P8WE5032 provides three power saving modes with reduced activity: the IDLE, the SLEEP and the CLOCK STOP mode. These three modes are activated by software.

The P8WE5032 operates with a single 3 V or 5 V power supply at a maximum clock frequency of 8 MHz. The set of more than 100 instructions is separated into 49 one-byte, 46 two-byte and 16 three-byte instructions.

With an input clock frequency of 8 MHz 64 instructions are executed in 0.75 μ s and 45 instructions in 1.5 μ s if default mode is selected. The double-clock mode offers the possibility to achieve the performance of a 10 MHz (internal) clock while supplying the device with a 5 MHz external clock (64 instructions are executed in 0.5 μ s and 45 instructions in 1.0 μ s).

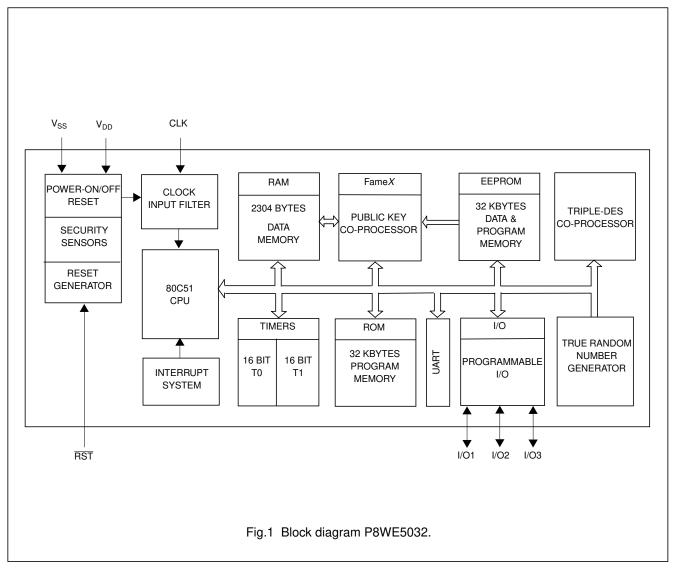
The software development for the User ROM is supported by:

- Keil PK51 and DK51 development tool package incl. dScope C51 simulator, additional specific CPU drivers and ISO 7816 card interface board (www.keil.com)
- Ashling Ultra-Emulator platform, stand alone ROM prototyping boards and ISO 7816 card interface board (*www.ashling.com*)
- Ashling Code Coverage and Performance Measurement software tools for real time software testing especially in the Smart Card terminal environment.
- Raisonance, RKitP51, RKitE51 Development Suite (includes RIDE, C-Compiler, Assembler, Simulator, card interface board and Realtime Emulator) (www.raisonance.com)

The P8WE5032 is available as sawn wafer, SO8 smalloutline package and as semi-finished IC-card micro module. Prototyping is supported by a small-outline package (SO28).

P8WE5032

2 BLOCK DIAGRAM



P8WE5032

Secure 8-bit Smart Card Controller

3 FEATURES

3.1 FAMILY STANDARD FEATURES

- 8-bit 80C51 CPU
- Two 16-bit timers
- Multiple source vectorized interrupt system with two
 priority levels
- Multiple source reset system
- High reliable EEPROM for both, data storage and program execution
- Bytewise EEPROM programming and read access
- EEPROM endurance: minimum 100,000 programming cycles per byte
- EEPROM data retention time: 10 years minimum
- Power-saving IDLE mode
- Wake-up from IDLE mode by Reset or External Interrupt and also from internal interrupts of timers
- Low-power SLEEP and CLOCK STOP mode
- Wake-up from SLEEP and CLOCK STOP mode by Reset and External Interrupt
- Pad configuration according to ISO/IEC 7816: VSS, VDD, CLK, RST, I/O1
- Two additional I/Os, e.g. for full-duplex serial data communication; can be left unconnected if only one I/O is required.

3.2 SECURITY FEATURES

- Power-up / Power-down reset
- Low / high supply voltage sensor (LVS/HVS)
- Low / high clock frequency sensor (LFS/HFS)
- Low / high temperature sensor (LTS/HTS)
- On-chip self test with signature technique
- EEPROM programming:
 - no external clock
 - hardware sequencer controlled
 - on-chip high voltage generation
- · Electronic fuses for safeguarded mode control
- 64 EEPROM bytes for customer-defined security FabKey. Featuring batch-, wafer- or die-individual security data.
- Clock Input Filter for protection against spikes
- Memory protection for RAM, EEPROM and ROM

3.3 PRODUCT SPECIFIC FEATURES

- 1 MHz to 8 MHz operating clock frequency range for program execution from both ROM or EEPROM
- Default mode: 6 clocks per instruction cycle
- Double clock mode: 3 clocks per instruction cycle

- Internal clock generation supported
- High speed Triple-DES co-processor
 - DES3 calculation time (including key load) < 200 μs
 - DES calculation time (including key load) < 100 μs
- Crypto co-processor FameX (Fast Accelerator for Modular Exponentiation-eXtended) optimized for public key cryptographic calculations
 - the major Public Key Cryptosystems like RSA, El'Gamal, DSS, Diffie-Hellmann, Guillou-Quisquater, Fiat-Shamir and elliptic curve are supported
 - 4032 bits maximum key length for RSA with randomly chosen modulus
 - < 450 ms typical encryption time of 1024-bit RSA with randomly chosen modulus
 - 32-bit key length increments
 - boolean operations for acceleration of standard, symmetric cipher algorithms
- ISO UART supporting standard protocols T = 0 and T = 1 as well as high speed personalisation at 1 Mbits/s
- True random number generator in hardware
- 32 KBytes User ROM
- 32 bytes program-only Security area in EEPROM
- 256 bytes IDATA RAM
- 2048 bytes Extension RAM
- 32 KBytes EEPROM
- Versatile page mode EEPROM programming of 1 to 64 bytes at a time
- Typical EEPROM page mode programming time: 4.0 ms
- XRAM pointer for fast XRAM access.
- 2.7 V to 5.5 V extended operating voltage range
- –25 to +85 °C operating ambient temperature range
- 4 kV Electro Static Discharge (ESD) protection on ISO pads according to MIL Standard 883-C Method 3015.
- I_{DDQ} testing for enhanced product reliability.

3.4 SUPPORT

- Deliverable as sawn wafer on film frame carrier
- Deliverable as SO7816 contact module
- Deliverable as SO8 small-outline package
- Samples in small quantities in SO28 package
- Development support:
 - Keil 8051 simulator 'PK51', 'DK51'
 - Ashling Microsystems development system with Windows based user interface.
 - Raisonance RKitP51, RKitE51 development suite

P8WE5032

4 ORDERING INFORMATION

TYPE NUMBER		PACKAGE		TEMPERATURE
I TPE NOMBEN	NAME	DESCRIPTION	VERSION	RANGE (°C)
P8WE5032AEV/xx	Module	8-contact Modules on super 35 mm film	SOT456DD4	
P8WE5032AEW/xx	FFC	sawn wafer on film frame carrier	_	-25 to +85
P8WE5032AET/xx	SO8	plastic small outline package; 8 leads; body width 7.5 mm	SOT176-1	2010 100

5 PINNING INFORMATION

5.1 Smart Card contacts

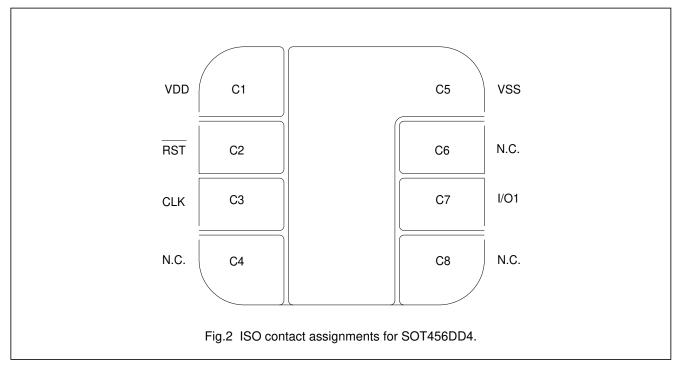


Table 1Pin description

ISO 7816			P8WE5032
CONTACTS	SYMBOL	SYMBOL	DESCRIPTION
C1	VCC	VDD	Power supply voltage input
C2	RST	RST	Reset input, active LOW
C3	CLK	CLK	Clock input
C4	reserved	N.C.	not connected
C5	GND	VSS	Ground (reference voltage) input
C6	VPP	N.C.	not connected
C7	I/O	I/O1	Input/Output #1 for serial data
C8	reserved	N.C.	not connected

Philips Semiconductors – a worldwide company

Argentina: see South America

Australia: 34 Waterloo Road, NORTH RYDE, NSW 2113, Tel. +61 2 9805 4455, Fax. +61 2 9805 4466

Austria: Computerstr. 6, A-1101 WIEN, P.O. Box 213, Tel. +43 160 1010, Fax. +43 160 101 1210

Belarus: Hotel Minsk Business Center, Bld. 3, r. 1211, Volodarski Str. 6, 220050 MINSK, Tel. +375 172 200 733, Fax. +375 172 200 773

Belgium: see The Netherlands

Brazil: see South America

Bulgaria: Philips Bulgaria Ltd., Energoproject, 15th floor, 51 James Bourchier Blvd., 1407 SOFIA, Tel. +359 2 689 211, Fax. +359 2 689 102

Canada: PHILIPS SEMICONDUCTORS/COMPONENTS, Tel. +1 800 234 7381

China/Hong Kong: 501 Hong Kong Industrial Technology Centre, 72 Tat Chee Avenue, Kowloon Tong, HONG KONG, Tel. +852 2319 7888, Fax. +852 2319 7700

Colombia: see South America

Czech Republic: see Austria

Denmark: Prags Boulevard 80, PB 1919, DK-2300 COPENHAGEN S, Tel. +45 32 88 2636, Fax. +45 31 57 0044

Finland: Sinikalliontie 3, FIN-02630 ESPOO, Tel. +358 9 615800, Fax. +358 9 61580920

France: 4 Rue du Port-aux-Vins, BP317, 92156 SURESNES Cedex, Tel. +33 1 40 99 6161, Fax. +33 1 40 99 6427

Germany: Hammerbrookstraße 69, D-20097 HAMBURG, Tel. +49 40 23 53 60, Fax. +49 40 23 536 300

Greece: No. 15, 25th March Street, GR 17778 TAVROS/ATHENS, Tel. +30 1 4894 339/239, Fax. +30 1 4814 240

Hungary: see Austria

India: Philips INDIA Ltd, Band Box Building, 2nd floor, 254-D, Dr. Annie Besant Road, Worli, MUMBAI 400 025, Tel. +91 22 493 8541, Fax. +91 22 493 0966

Indonesia: see Singapore

Ireland: Newstead, Clonskeagh, DUBLIN 14, Tel. +353 1 7640 000, Fax. +353 1 7640 200

Israel: RAPAC Electronics, 7 Kehilat Saloniki St, PO Box 18053, TEL AVIV 61180, Tel. +972 3 645 0444, Fax. +972 3 649 1007

Italy: PHILIPS SEMICONDUCTORS, Piazza IV Novembre 3, 20124 MILANO, Tel. +39 2 6752 2531, Fax. +39 2 6752 2557

Japan: Philips Bldg 13-37, Kohnan 2-chome, Minato-ku, TOKYO 108, Tel. +81 3 3740 5130, Fax. +81 3 3740 5077

Korea: Philips House, 260-199 Itaewon-dong, Yongsan-ku, SEOUL, Tel. +82 2 709 1412, Fax. +82 2 709 1415

Malaysia: No. 76 Jalan Universiti, 46200 PETALING JAYA, SELANGOR, Tel. +60 3 750 5214, Fax. +60 3 757 4880

Mexico: 5900 Gateway East, Suite 200, EL PASO, TEXAS 79905, Tel. +9-5 800 234 7381

Middle East: see Italy

Netherlands: Postbus 90050, 5600 PB EINDHOVEN, Bldg. VB, Tel. +31 40 27 82785, Fax. +31 40 27 88399

New Zealand: 2 Wagener Place, C.P.O. Box 1041, AUCKLAND, Tel. +64 9 849 4160, Fax. +64 9 849 7811

Norway: Box 1, Manglerud 0612, OSLO, Tel. +47 22 74 8000, Fax. +47 22 74 834

Philippines: Philips Semiconductors Philippines Inc., 106 Valero St. Salcedo Village, P.O. Box 2108 MCC, MAKATI, Metro MANILA, Tel. +63 2 816 6380, Fax. +63 2 817 3474

Poland: UI. Lukiska 10, PL 04-123 WARSZAWA, Tel. +48 22 612 2831, Fax. +48 22 612 2327

Portugal: see Spain

Romania: see Italy

Russia: Philips Russia, UI. Usatcheva 35A, 119048 MOSCOW, Tel. +7 095 755 6918, Fax. +7 095 755 6919

Singapore: Lorong 1, Toa Payoh, SINGAPORE 1231, Tel. +65 350 2538, Fax. +65 251 6500

Slovakia: see Austria

Slovenia: see Italy

South Africa: S.A. PHILIPS Pty Ltd., 195-215 Main Road Martindale, 2092 JOHANNESBURG, P.O. Box 7430 Johannesburg 2000, Tel. +27 11 470 5911, Fax. +27 11 470 5494

South America: Rua do Rocio 220, 5th floor, Suite 51, 04552-903 São Paulo, SÃO PAULO - SP, Brazil, Tel. +55 11 821 2333, Fax. +55 11 829 1849

Spain: Balmes 22, 08007 BARCELONA, Tel. +34 3 301 6312, Fax. +34 3 301 4107

Sweden: Kottbygatan 7, Akalla, S-16485 STOCKHOLM, Tel. +46 8 632 2000, Fax. +46 8 632 2745

Switzerland: Allmendstrasse 140, CH-8027 ZÜRICH, Tel. +41 1 488 2686, Fax. +41 1 481 7730

Taiwan: Philips Semiconductors, 6F, No. 96, Chien Kuo N. Rd., Sec. 1, TAIPEI, Taiwan Tel. +886 2 2134 2865, Fax. +886 2 2134 2874

Thailand: PHILIPS ELECTRONICS (THAILAND) Ltd., 209/2 Sanpavuth-Bangna Road Prakanong, BANGKOK 10260, Tel. +66 2 745 4090, Fax. +66 2 398 0793

Turkey: Talatpasa Cad. No. 5, 80640 GÜLTEPE/ISTANBUL, Tel. +90 212 279 2770, Fax. +90 212 282 6707

Ukraine: PHILIPS UKRAINE, 4 Patrice Lumumba str., Building B, Floor 7, 252042 KIEV, Tel. +380 44 264 2776, Fax. +380 44 268 0461

United Kingdom: Philips Semiconductors Ltd., 276 Bath Road, Hayes, MIDDLESEX UB3 5BX, Tel. +44 181 730 5000, Fax. +44 181 754 8421

United States: 811 East Arques Avenue, SUNNYVALE, CA 94088-3409, Tel. +1 800 234 7381

Uruguay: see South America

Vietnam: see Singapore

Yugoslavia: PHILIPS, Trg N. Pasica 5/v, 11000 BEOGRAD, Tel. +381 11 625 344, Fax.+381 11 635 777

For all other countries apply to: Philips Semiconductors, Marketing & Sales Communications, Building BE-p, P.O. Box 218, 5600 MD EINDHOVEN, The Netherlands, Fax. +31 40 27 24825

© Philips Electronics N.V. 1997

Internet: http://www.semiconductors.philips.com

SCA55

All rights are reserved. Reproduction in whole or in part is prohibited without the prior written consent of the copyright owner.

The information presented in this document does not form part of any quotation or contract, is believed to be accurate and reliable and may be changed without notice. No liability will be accepted by the publisher for any consequence of its use. Publication thereof does not convey nor imply any license under patent- or other industrial or intellectual property rights.

Let's make things better.



