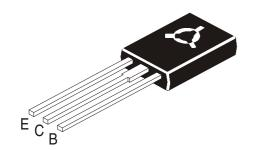






An ISO/TS 16949, ISO 9001 and ISO 14001 Certified Company

NPN PLASTIC POWER DARLINGTON TRANSISTORS



BD675, BD675A BD677, BD677A BD679, BD679A BD681, BD683

TO126 Plastic Package

Complementary BD676, 676A, 678, 678A, 680, 680A, 682 & 684

ABSOLUTE MAXIMUM RATINGS

DESCRIPTION	SYMBOL	BD675 BD675A	677 677A	679 679A	681	683	UNITS
Collector Base Voltage	V _{CBO}	45	60	80	100	120	V
Collector Emitter Voltage	V _{CEO}	45	60	80	100	120	V
Emitter Base Voltage	V_{EBO}		5.	0			V
Collector Current	I _C		4.0				
Base Current	I _B		0.1				
Total Power Dissipation@ T _a =25°C	P_{D}	1.25					W
Derate above 25°C		10					mW/ ºC
Total Power Dissipation@ T _c =25°C	P_{D}	40					W
Derate above 25ºC		0.32					W / ºC
Operating & Storage Junction	T_{j},T_{stg}	- 55 to + 150				ōС	
Temperature Range							

THERMAL RESISTANCE

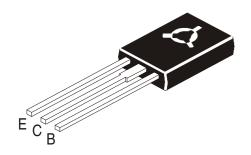
From Junction to case	$R_{th(j-c)}$	3.13	^o C/M			
Junction to Ambient in free air	R _{th (j-a)}	100	ºC/W			

ELECTRICAL CHARACTERISTICS (Tc=25°C unless specified otherwise)

DESCRIPTION	SYMBOL	SYMBOL TEST CONDITION		MAX	UNITS
Oallandar Fraillan Vallana	\/ *				
Collector Emitter Voltage	V _{CEO} *	$I_C = 50 \text{mA}, I_B = 0$			
		BD675/BD675A	45		V
		BD677/BD677A	60		
		BD679/BD679A	80		
		BD681	100		
		BD683	120		
Collector-Cut off Current	I _{CEO}	V_{CE} =half rated V_{CEO,I_B} =0		500	μΑ
	I _{CBO}	V_{CB} =rated V_{CBO} , I_{E} =0		0.2	mA
	I _{CBO}	V_{CB} =rated V_{CBO} , $I_{E}=0$		2.0	
		$T_C=100^{\circ}C$			
Emitter cut off Current	I _{EBO}	$V_{EB} = 5V$, $I_C = 0$		2.0	mA

BD675_683 Rev_2 101002E

NPN PLASTIC POWER DARLINGTON TRANSISTORS



BD675, BD675A BD677, BD677A BD679, BD679A BD681, BD683

TO126 Plastic Package

DESCRIPTION	SYMBOL	TEST CONDITION	MIN	MAX	UNITS
Collector Emitter Saturation voltage					
		I _C =1.5A, I _B =6mA		2.5	V
	A V _{CE(sat)} *	I_C =1.5A, I_B =6mA I_C =2.0A, I_B =8mA		2.8	
Base Emitter On Voltage					
NON	$\mathbf{A} \mathbf{V}_{BE(on)}^*$	$I_{C}=1.5A, V_{CE}=3V$ $I_{C}=2A, V_{CE}=3V$		2.5	V
	A	$I_C=2A, V_{CE}=3V$		2.5	
DC Current Gain					
NON	A h _{FE} *	$I_C=1.5A, V_{CE}=3V$	750		
	A h _{FE} *	$I_C=2A, V_{CE}=3V$	750		
Small signal Current Gain	Ih _{fe} I	$I_C=1.5A, V_{CE}=3V$	1.0		
		f=1MHz			

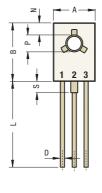
Pulse test: Pulse Width $\leq 300 \mu s$; Duty cycle \leq 2%.

BD675_683 Rev_2 101002E

BD675, BD675A BD677, BD677A BD679, BD679A BD681, BD683

TO126 Plastic Package

T0-126 Leaded Plastic Package





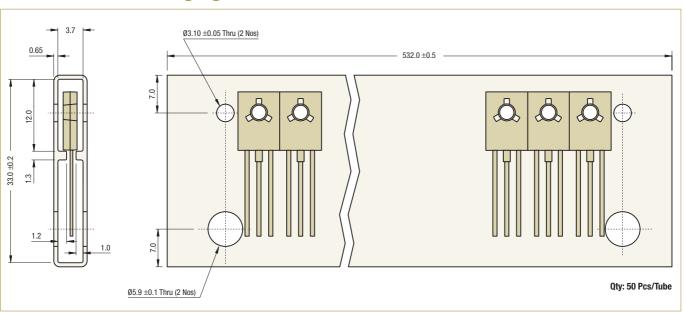
DIM	Min	Max
Α	7.12	8.38
В	10.16	11.43
С	2.29	3.04
D	0.64	0.88
Е	2.040	2.285
F	0.39	0.63

DIM	Min	Max
G	4.07	5.08
L	15.00	16.63
M	0.89	1.65
N	3.31	4.44
Р	2.54	3.30
S	_	2.54

Pin Configurations

Pin 1: Emitter Pin 2: Collector Pin 3: Base

T0-126 Series Packaging Tube



Packaging Specifications									
T & A: Tape and Ammo Pack;	T & R: Tape and Reel; Bulk	: Loose in Poly Bags; Tube:	Tube and Carton	; K: 1,000					
Package / Case Type	Packaging Type	Std. Packing	Inner Carton			Outer Carton			
		Qty	Qty	Size L x W x H	Gross Weight	Qty	Size L x W x H	Gross Weight	
				(cm)	(Kg)		(cm)	(Kg)	
TO-126	Bulk	2,000	2K	19×19×8	1.4	20K	46 x 38 x 22	15.6	
	Tube	1,000 (50 pcs/tube)	1K	55 x 8 x 10	1.5	10K	55 x 35 x 27	16.3	

BD675_683 Rev_2 101002E

BD675, BD675A BD677, BD677A BD679, BD679A BD681, BD683

TO126 Plastic Package

Component Disposal Instructions

- 1. CDIL Semiconductor Devices are RoHS compliant, customers are requested to please dispose as per prevailing Environmental Legislation of their Country.
- 2. In Europe, please dispose as per EU Directive 2002/96/EC on Waste Electrical and Electronic Equipment (WEEE).

Disclaimer

The product information and the selection guides facilitate selection of the CDIL's Semiconductor Device(s) best suited for application in your product(s) as per your requirement. It is recommended that you completely review our Data Sheet(s) so as to confirm that the Device(s) meet functionality parameters for your application. The information furnished in the Data Sheet and on the CDIL Web Site/CD are believed to be accurate and reliable. CDIL however, does not assume responsibility for inaccuracies or incomplete information. Furthermore, CDIL does not assume liability whatsoever, arising out of the application or use of any CDIL product; neither does it convey any license under its patent rights nor rights of others. These products are not designed for use in life saving/support appliances or systems. CDIL customers selling these products (either as individual Semiconductor Devices or incorporated in their end products), in any life saving/support appliances or systems or applications do so at their own risk and CDIL will not be responsible for any damages resulting from such sale(s).

CDIL strives for continuous improvement and reserves the right to change the specifications of its products without prior notice.



CDIL is a registered Trademark of
Continental Device India Limited
C-120 Naraina Industrial Area, New Delhi 110 028, India.
Telephone + 91-11-2579 6150, 4141 1112 Fax + 91-112579 5290, 4141 1119
email@cdil.com www.cdilsemi.com