BZX84 series Voltage regulator diodes Rev. 6 — 6 March 2014

Product data sheet

1. Product profile

1.1 General description

Low-power voltage regulator diodes in a small SOT23 (TO-236AB) Surface-Mounted Device (SMD) plastic package.

The diodes are available in the normalized E24 ± 1 % (BZX84-A), ± 2 % (BZX84-B) and approximately ± 5 % (BZX84-C) tolerance range. The series includes 37 breakdown voltages with nominal working voltages from 2.4 V to 75 V.

1.2 Features and benefits

- Total power dissipation: ≤ 250 mW
- Three tolerance series: ±1 %, ±2 % and approximately ±5 %
- AEC-Q101 qualified

- Working voltage range: nominal 2.4 V to 75 V (E24 range)
- Non-repetitive peak reverse power dissipation: ≤ 40 W

1.3 Applications

General regulation functions

1.4 Quick reference data

Table 1. Quick reference data

Symbol	Parameter	Conditions	Min	Тур	Max	Unit
V_{F}	forward voltage	I _F = 10 mA [1]	-	-	0.9	V
P _{tot}	total power dissipation	$T_{amb} \le 25 ^{\circ}C$ [2]	-	-	250	mW

^[1] Pulse test: $t_p \le 100~\mu s;~\delta \le 0.02$



^[2] Device mounted on a FR4 Printed-Circuit Board (PCB), single-sided copper, tin-plated and standard footprint.

2. Pinning information

Table 2. Pinning

Pin	Symbol	Description	Simplified outline	Graphic symbol
1	Α	anode		
2	n.c.	not connected		, K
3	K	cathode		A n.c.
			1 2	aaa-006592

3. Ordering information

Table 3. Ordering information

Type number	Package	Package									
	Name	Description	Version								
BZX84 series[1]	TO-236AB	plastic surface-mounted package; 3 leads	SOT23								

^[1] The series includes 37 breakdown voltages with nominal working voltages from 2.4 V to 75 V and ± 1 %, ± 2 % and ± 5 % tolerances.

4. Marking

Table 4. Marking codes

Type number	Marking code[1]	Type number	Marking code[1]		
BZX84-A2V4	*50	BZX84-A18	KF*		
BZX84-A2V7	*51	BZX84-A20	*C2		
BZX84-A3V0	*52	BZX84-A22	KG*		
BZX84-A3V3	*53	BZX84-A24	KH*		
BZX84-A3V6	*C1	BZX84-A27	*75		
BZX84-A3V9	*55	BZX84-A30	KJ*		
BZX84-A4V3	*56	BZX84-A33	KK*		
BZX84-A4V7	*57	BZX84-A36	*C3		
BZX84-A5V1	*58	BZX84-A39	*C4		
BZX84-A5V6	*59	BZX84-A43	*C5		
BZX84-A6V2	*60	BZX84-A51	*C6		
BZX84-A6V8	*61	BZX84-A75	*86		
BZX84-A7V5	*62	BZX84-B2V4	*Z0		
BZX84-A8V2	*63	BZX84-B2V7	*Z1		
BZX84-A9V1	*64	BZX84-B3V0	*S1		
BZX84-A10	*65	BZX84-B3V3	*S2		
BZX84-A11	*04	BZX84-B3V6	*S3		
BZX84-A12	*67	BZX84-B3V9	*S4		
BZX84-A13	*C0	BZX84-B4V3	*S7		
BZX84-A15	*69	BZX84-B4V7	*S8		
BZX84-A16	KE*	BZX84-B5V1	*R1		

Table 4. Marking codes ...continued

BZX84-B5V6 *R2 BZX84-C3V9 *B3 BZX84-B6V2 *R5 BZX84-C4V3 *B6 BZX84-B6V8 *R6 BZX84-C4V7 Z1* BZX84-B7V5 *R8 BZX84-C5V1 Z2* BZX84-B8V2 *R9 BZX84-C5V6 Z3* BZX84-B9V1 *T1 BZX84-C6V2 Z4* BZX84-B10 *66 BZX84-C6V8 Z5* BZX84-B11 *Z6 BZX84-C7V5 Z6* BZX84-B12 *Z7 BZX84-C8V2 Z7* BZX84-B13 *Z8 BZX84-C9V1 Z8* BZX84-B15 *Z9 BZX84-C10 Z9* BZX84-B16 *70 BZX84-C11 Y1* BZX84-B18 *71 BZX84-C12 Y2* BZX84-B20 *72 BZX84-C15 Y4* BZX84-B24 *74 BZX84-C16 Y5* BZX84-B27 *Z5 BZX84-C18 Y6* BZX84-B30 *Z4 BZX84-C20 Y7* BZX84-B33 *Y1 BZX8
BZX84-B6V8 *R6 BZX84-C4V7 Z1* BZX84-B7V5 *R8 BZX84-C5V1 Z2* BZX84-B8V2 *R9 BZX84-C5V6 Z3* BZX84-B9V1 *T1 BZX84-C6V2 Z4* BZX84-B10 *66 BZX84-C6V8 Z5* BZX84-B11 *Z6 BZX84-C7V5 Z6* BZX84-B12 *Z7 BZX84-C8V2 Z7* BZX84-B13 *Z8 BZX84-C9V1 Z8* BZX84-B15 *Z9 BZX84-C10 Z9* BZX84-B16 *70 BZX84-C11 Y1* BZX84-B18 *71 BZX84-C12 Y2* BZX84-B20 *72 BZX84-C13 Y3* BZX84-B22 *73 BZX84-C15 Y4* BZX84-B24 *74 BZX84-C16 Y5* BZX84-B27 *Z5 BZX84-C18 Y6* BZX84-B30 *Z4 BZX84-C20 Y7*
BZX84-B7V5 *R8 BZX84-C5V1 Z2* BZX84-B8V2 *R9 BZX84-C5V6 Z3* BZX84-B9V1 *T1 BZX84-C6V2 Z4* BZX84-B10 *66 BZX84-C6V8 Z5* BZX84-B11 *Z6 BZX84-C7V5 Z6* BZX84-B12 *Z7 BZX84-C8V2 Z7* BZX84-B13 *Z8 BZX84-C9V1 Z8* BZX84-B15 *Z9 BZX84-C10 Z9* BZX84-B16 *70 BZX84-C11 Y1* BZX84-B18 *71 BZX84-C12 Y2* BZX84-B20 *72 BZX84-C13 Y3* BZX84-B22 *73 BZX84-C15 Y4* BZX84-B24 *74 BZX84-C16 Y5* BZX84-B27 *Z5 BZX84-C18 Y6* BZX84-B30 *Z4 BZX84-C20 Y7*
BZX84-B8V2 *R9 BZX84-C5V6 Z3* BZX84-B9V1 *T1 BZX84-C6V2 Z4* BZX84-B10 *66 BZX84-C6V8 Z5* BZX84-B11 *Z6 BZX84-C7V5 Z6* BZX84-B12 *Z7 BZX84-C8V2 Z7* BZX84-B13 *Z8 BZX84-C9V1 Z8* BZX84-B15 *Z9 BZX84-C10 Z9* BZX84-B16 *70 BZX84-C11 Y1* BZX84-B18 *71 BZX84-C12 Y2* BZX84-B20 *72 BZX84-C13 Y3* BZX84-B22 *73 BZX84-C15 Y4* BZX84-B24 *74 BZX84-C16 Y5* BZX84-B27 *Z5 BZX84-C18 Y6* BZX84-B30 *Z4 BZX84-C20 Y7*
BZX84-B9V1 *T1 BZX84-C6V2 Z4* BZX84-B10 *66 BZX84-C6V8 Z5* BZX84-B11 *Z6 BZX84-C7V5 Z6* BZX84-B12 *Z7 BZX84-C8V2 Z7* BZX84-B13 *Z8 BZX84-C9V1 Z8* BZX84-B15 *Z9 BZX84-C10 Z9* BZX84-B16 *70 BZX84-C11 Y1* BZX84-B18 *71 BZX84-C12 Y2* BZX84-B20 *72 BZX84-C13 Y3* BZX84-B22 *73 BZX84-C15 Y4* BZX84-B24 *74 BZX84-C16 Y5* BZX84-B27 *Z5 BZX84-C18 Y6* BZX84-B30 *Z4 BZX84-C20 Y7*
BZX84-B10 *66 BZX84-C6V8 Z5* BZX84-B11 *Z6 BZX84-C7V5 Z6* BZX84-B12 *Z7 BZX84-C8V2 Z7* BZX84-B13 *Z8 BZX84-C9V1 Z8* BZX84-B15 *Z9 BZX84-C10 Z9* BZX84-B16 *70 BZX84-C11 Y1* BZX84-B18 *71 BZX84-C12 Y2* BZX84-B20 *72 BZX84-C13 Y3* BZX84-B22 *73 BZX84-C15 Y4* BZX84-B24 *74 BZX84-C16 Y5* BZX84-B27 *Z5 BZX84-C18 Y6* BZX84-B30 *Z4 BZX84-C20 Y7*
BZX84-B11 *Z6 BZX84-C7V5 Z6* BZX84-B12 *Z7 BZX84-C8V2 Z7* BZX84-B13 *Z8 BZX84-C9V1 Z8* BZX84-B15 *Z9 BZX84-C10 Z9* BZX84-B16 *70 BZX84-C11 Y1* BZX84-B18 *71 BZX84-C12 Y2* BZX84-B20 *72 BZX84-C13 Y3* BZX84-B22 *73 BZX84-C15 Y4* BZX84-B24 *74 BZX84-C16 Y5* BZX84-B27 *Z5 BZX84-C18 Y6* BZX84-B30 *Z4 BZX84-C20 Y7*
BZX84-B12 *Z7 BZX84-C8V2 Z7* BZX84-B13 *Z8 BZX84-C9V1 Z8* BZX84-B15 *Z9 BZX84-C10 Z9* BZX84-B16 *70 BZX84-C11 Y1* BZX84-B18 *71 BZX84-C12 Y2* BZX84-B20 *72 BZX84-C13 Y3* BZX84-B22 *73 BZX84-C15 Y4* BZX84-B24 *74 BZX84-C16 Y5* BZX84-B27 *Z5 BZX84-C18 Y6* BZX84-B30 *Z4 BZX84-C20 Y7*
BZX84-B13 *Z8 BZX84-C9V1 Z8* BZX84-B15 *Z9 BZX84-C10 Z9* BZX84-B16 *70 BZX84-C11 Y1* BZX84-B18 *71 BZX84-C12 Y2* BZX84-B20 *72 BZX84-C13 Y3* BZX84-B22 *73 BZX84-C15 Y4* BZX84-B24 *74 BZX84-C16 Y5* BZX84-B27 *Z5 BZX84-C18 Y6* BZX84-B30 *Z4 BZX84-C20 Y7*
BZX84-B15 *Z9 BZX84-C10 Z9* BZX84-B16 *70 BZX84-C11 Y1* BZX84-B18 *71 BZX84-C12 Y2* BZX84-B20 *72 BZX84-C13 Y3* BZX84-B22 *73 BZX84-C15 Y4* BZX84-B24 *74 BZX84-C16 Y5* BZX84-B27 *Z5 BZX84-C18 Y6* BZX84-B30 *Z4 BZX84-C20 Y7*
BZX84-B16 *70 BZX84-C11 Y1* BZX84-B18 *71 BZX84-C12 Y2* BZX84-B20 *72 BZX84-C13 Y3* BZX84-B22 *73 BZX84-C15 Y4* BZX84-B24 *74 BZX84-C16 Y5* BZX84-B27 *Z5 BZX84-C18 Y6* BZX84-B30 *Z4 BZX84-C20 Y7*
BZX84-B18 *71 BZX84-C12 Y2* BZX84-B20 *72 BZX84-C13 Y3* BZX84-B22 *73 BZX84-C15 Y4* BZX84-B24 *74 BZX84-C16 Y5* BZX84-B27 *Z5 BZX84-C18 Y6* BZX84-B30 *Z4 BZX84-C20 Y7*
BZX84-B20 *72 BZX84-C13 Y3* BZX84-B22 *73 BZX84-C15 Y4* BZX84-B24 *74 BZX84-C16 Y5* BZX84-B27 *Z5 BZX84-C18 Y6* BZX84-B30 *Z4 BZX84-C20 Y7*
BZX84-B22 *73 BZX84-C15 Y4* BZX84-B24 *74 BZX84-C16 Y5* BZX84-B27 *Z5 BZX84-C18 Y6* BZX84-B30 *Z4 BZX84-C20 Y7*
BZX84-B24 *74 BZX84-C16 Y5* BZX84-B27 *Z5 BZX84-C18 Y6* BZX84-B30 *Z4 BZX84-C20 Y7*
BZX84-B27 *Z5 BZX84-C18 Y6* BZX84-B30 *Z4 BZX84-C20 Y7*
BZX84-B30 *Z4 BZX84-C20 Y7*
BZX84-B33 *Y1 BZX84-C22 Y8*
BZX84-B36 *Y2 BZX84-C24 Y9*
BZX84-B39 *S0 BZX84-C27 *T2
BZX84-B43 *S5 BZX84-C30 *T5
BZX84-B47 *S6 BZX84-C33 *T6
BZX84-B51 *S9 BZX84-C36 *T7
BZX84-B56 *R0 BZX84-C39 *T8
BZX84-B62 *R3 BZX84-C43 *B4
BZX84-B68 *R4 BZX84-C47 *B5
BZX84-B75 *R7 BZX84-C51 *B7
BZX84-C2V4 *T3 BZX84-C56 *B8
BZX84-C2V7 *T4 BZX84-C62 *B9
BZX84-C3V0 *T9 BZX84-C68 *B0
BZX84-C3V3 *B1 BZX84-C75 *A1
BZX84-C3V6 *B2

^{[1] * =} placeholder for manufacturing site code

5. Limiting values

Table 5. Limiting values

In accordance with the Absolute Maximum Rating System (IEC 60134).

Symbol	Parameter	Conditions	Min	Max	Unit
I _F	forward current		-	200	mA
P _{ZSM}	non-repetitive peak reverse power dissipation	[1]	-	40	W
P _{tot}	total power dissipation	$T_{amb} \le 25 ^{\circ}C$ [2]	-	250	mW
T _{amb}	ambient temperature		-	150	°C
T _{stg}	storage temperature		-55	+150	°C
T _j	junction temperature		-65	+150	°C

^[1] $t_p = 100 \mu s$; square wave; $T_j = 25 \,^{\circ}C$ before surge

6. Thermal characteristics

Table 6. Thermal characteristics

Symbol	Parameter	Conditions	Min	Тур	Max	Unit
R _{th(j-a)}	thermal resistance from junction to ambient	in free air [1]	-	-	500	K/W
$R_{th(j-sp)}$	thermal resistance from junction to solder point	[2]	-	-	330	K/W

^[1] Device mounted on a FR4 PCB, single-sided copper, tin-plated and standard footprint.

7. Characteristics

Table 7. Characteristics

 $T_j = 25$ °C unless otherwise specified.

Symbol	Parameter	Conditions	Min	Тур	Max	Unit
V_{F}	forward voltage	I _F = 10 mA [1]	-	-	0.9	V

[1] Pulse test: $t_p \le 100 \ \mu s; \ \delta \le 0.02$

^[2] Device mounted on a FR4 PCB, single-sided copper, tin-plated and standard footprint.

^{2]} Soldering point of cathode tab.

Table 8. Characteristics per type; BZX84-A2V4 to BZX84-C24

 $T_i = 25$ °C unless otherwise specified.

BZX84- xxx	_		ng je		rential	resista	ance	Reve curre I _R (µA	ent	Temp coeffi S _Z (m			Diode capacitance C _d (pF)[1]	Non-repetitive peak reverse current		
		I _Z = 5	mA	l _Z = 1	mA	$I_Z = 5$	mA			I _Z = 5	mA			I _{ZSM} (A)[2]		
		Min	Max	Тур	Max	Тур	Max	Max	V _R (V)	Min	Тур	Max	Max	Max		
2V4	Α	2.37	2.43	275	600	70	100	50	1	-3.5	-1.6	0	450	6.0		
	В	2.35	2.45													
	С	2.2	2.6													
2V7	Α	2.67	2.73	300	600	75	100	20	1	-3.5	-2.0	0	450	6.0		
	В	2.65	2.75													
	С	2.5	2.9													
3V0	Α	2.97	3.03	325	600	80	95	10	1	-3.5	-2.1	0	450	6.0		
	В	2.94	3.06													
	С	2.8	3.2													
3V3	Α	3.26	3.34	350	600	85	95	5	1	-3.5	-2.4	0	450	6.0		
	В	3.23	3.37													
	С	3.1	3.5													
3V6	Α	3.56	3.64	375	600	85	90	5	1	-3.5	-2.4	0	450	6.0		
	В	3.53	3.67													
	С	3.4	3.8													
3V9	Α	3.86	3.94	400	600	85	90	3	1	-3.5	-2.5	0	450	6.0		
	В	3.82	3.98	_												
	С	3.7	4.1													
4V3	Α	4.25	4.35	410	600	80	90	3	1	-3.5	-2.5	0	450	6.0		
	В	4.21	4.39	1	1											
	С	4.0	4.6													
4V7	Α	4.65	4.75	425	500	50	80	3	2	-3.5	-1.4	0.2	300	6.0		
	В	4.61	4.79													
	С	4.4	5.0													
5V1	Α	5.04	5.16	400	480	40	60	2	2	-2.7	-0.8	1.2	300	6.0		
	В	5.0	5.2													
	С	4.8	5.4													
5V6	Α	5.54	5.66	80	400	15	40	1	2	-2.0	1.2	2.5	300	6.0		
	В	5.49	5.71													
	С	5.2	6.0													
6V2	Α	6.13	6.27	40	150	6	10	3	4	0.4	2.3	3.7	200	6.0		
	В	6.08	6.32													
	С	5.8	6.6													
6V8	Α	6.73	6.87	30	80	6	15	2	4	1.2	3.0	4.5	200	6.0		
	В	6.66	6.94													
	С	6.4	7.2													

Table 8. Characteristics per type; BZX84-A2V4 to BZX84-C24 ...continued

 $T_i = 25$ °C unless otherwise specified.

BZX84- xxx		_		1	rential	resista	ance	Reve curre I _R (μΑ	ent		erature icient ıV/K)	•	Diode capacitance C _d (pF)[1]	Non-repetitive peak reverse current		
		I _Z = 5	mA	l _Z = 1	mA	$I_Z = 5$	mA			$I_Z = 5$	mA			I _{ZSM} (A)[2]		
		Min	Max	Тур	Max	Тур	Max	Max	V _R (V)	Min	Тур	Max	Max	Max		
7V5	Α	7.42	7.58	30	80	6	15	1	5	2.5	4.0	5.3	150	4.0		
	В	7.35	7.65													
	С	7.0	7.9													
8V2	Α	8.11	8.29	40	80	6	15	0.7	5	3.2	4.6	6.2	150	4.0		
	В	8.04	8.36													
	С	7.7	8.7													
9V1	Α	9	9.2	40	100	6	15	0.5	6	3.8	5.5	7.0	150	3.0		
	В	8.92	9.28													
	С	8.5	9.6													
10	Α	9.9	10.1	50	150	8	20	0.2	7	4.5	6.4	8.0	90	3.0		
	В	9.8	10.2													
	С	9.4	10.6													
11	Α	10.8	11.11	50	150	10	20	0.1	8	5.4	7.4	9.0	85	2.5		
	B 10.8 11.2															
	С	10.4	11.6													
12	Α	11.88	12.12	50	150	10	25	0.1	8	6.0	8.4	10.0	85	2.5		
	В	11.8	12.2													
	С	11.4	12.7													
13	Α	12.87	13.13	50	170	10	30	0.1	8	7.0	9.4	11.0	80	2.5		
	В	12.7	13.3													
	С	12.4	14.1													
15	Α	14.85	15.15	50	200	10	30	0.05	10.5	9.2	11.4	13.0	75	2.0		
	В	14.7	15.3													
	С	13.8	15.6													
16	Α	15.84	16.16	50	200	10	40	0.05	11.2	10.4	12.4	14.0	75	1.5		
	В	15.7	16.3													
	С	15.3	17.1													
18	Α	17.82	18.18	50	225	10	45	0.05	12.6	12.4	14.4	16.0	70	1.5		
	В	17.6	18.4													
	С	16.8	19.1	†												
20	Α	19.8	20.2	60	225	15	55	0.05	14	14.4	16.4	18.0	60	1.5		
	В	19.6	20.4	†												
	С	18.8	21.2	†												
22	Α	21.78	22.22	60	250	20	55	0.05	15.4	16.4	18.4	20.0	60	1.25		
	В	21.6	22.4	†												
	С	20.8	23.3	†												

Table 8. Characteristics per type; BZX84-A2V4 to BZX84-C24 ...continued

 $T_i = 25$ °C unless otherwise specified.

BZX84- xxx	Sel		voltage r _{dif} (Ω)				Rever currer I _R (μΑ	nt	Tempo coeffic S _Z (m)			Diode capacitance C _d (pF)[1]	Non-repetitive peak reverse current	
		I _Z = 5 mA		$I_Z = 1 \text{ mA}$		I _Z = 5 mA				$I_Z = 5 \text{ mA}$			I _{ZSM} (A)[2]	
		Min	Max Typ Max		Max	Тур	Max	Max V _R (V)		Min	Тур	Max	Max	Max
24	Α	23.76	24.24	60	250	25 70	5 70	0.05	16.8	18.4	4 20.4	0.4 22.0	55	1.25
	В	23.5	24.5											
	С	22.8	25.6											

^[1] $f = 1 \text{ MHz}; V_R = 0 \text{ V}$

Table 9. Characteristics per type; BZX84-A27 to BZX84-C75

 $T_j = 25$ °C unless otherwise specified.

BZX84- xxx	Sel	Working voltag	•	Differ r _{dif} (C	rential 2)	resista	ance	Reve curre I _R (μΑ	ent		erature icient IV/K)	•	Diode capacitance C _d (pF)[1]	Non-repetitive peak reverse current	
		I _Z = 2 i	mΑ	$I_Z = 0$.5 mA	$I_Z = 2 \text{ mA}$				I _Z = 2	mA			I _{ZSM} (A)[2]	
		Min	Max	Тур	Max	Тур	Max	Max	V _R (V)	Min	Тур	Max	Max	Max	
27	Α	26.73	27.27	65	300	25	80	0.05	18.9	21.4	23.4	25.3	50	1.0	
	В	26.5	27.5												
	С	25.1	28.9												
30	Α	29.7	30.30	70	300	30	80	0.05	21	24.4	26.6	29.4	50	1.0	
	В	29.4	30.6												
	С	28.0	32.0												
33	Α	32.67	33.33	75	325	35	80	0.05	23.1	27.4	29.7	33.4	45	0.9	
	В	32.3	33.7												
	С	31.0	35.0												
36	Α	35.64	36.36	80	350	35	90	0.05	25.2	30.4	33.0	37.4	45	0.8	
	В	35.3	36.7												
	С	34.0	38.0												
39	Α	38.61	39.39	80	350	40	130	0.05	27.3	33.4	36.4	41.2	45	0.7	
	В	38.2	39.8												
	С	37.0	41.0												
43	Α	42.57	43.43	85	375	45	150	0.05	30.1	37.6	41.2	46.6	40	0.6	
	В	42.1	43.9												
	С	40.0	46.0												
47	В	46.1	47.9	85	375	50	170	0.05	32.9	42.0	46.1	51.8	40	0.5	
	С	44.0	50.0												
51	Α	50.49	51.51	90	400	60	180	0.05	35.7	46.6	51.0	57.2	40	0.4	
	В	50.0	52.0	1						10.0	10.0	07.2	£ 140		
	С	48.0	54.0												

^[2] $t_p = 100 \mu s$; square wave; $T_i = 25 \, ^{\circ}C$ before surge

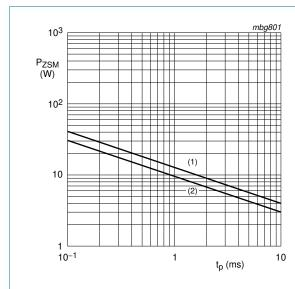
 Table 9.
 Characteristics per type;
 BZX84-A27 to BZX84-C75 ...continued

 $T_i = 25$ °C unless otherwise specified.

BZX84- xxx	Sel	Working voltage V _Z (V) I _Z = 2 mA		Differential resistance $r_{dif}\left(\Omega\right)$			Reverse current I _R (μ A)		Temperature coefficient S _Z (mV/K)			Diode capacitance C _d (pF)[1]	Non-repetitive peak reverse current	
				$I_Z = 0.5 \text{ mA}$		I _Z = 2 mA				I _Z = 2 mA			I _{ZSM} (A)[2]	
		Min	Max	Тур	Max	Тур	Max	Max	V _R (V)	Min	Тур	Max	Max	Мах
56	В	54.9	57.1	100	425	70	200	0.05	39.2	52.2	57.0	63.8	40	0.3
	С	52.0	60.0											
62	В	60.8	63.2	120	450	80	215	0.05	43.4	58.8	64.4	71.6	35	0.3
	С	58.0	66.0											
68	В	66.6	69.4	150	475	90	240	0.05	47.6	65.6	71.7	79.8	35	0.25
	С	64.0	72.0											
75	Α	74.25	75.75	170	500	95 2	255	0.05	05 52.5	73.4	80.2	88.6	35	0.20
	В	73.5	76.5											
	С	70.0	79.0											

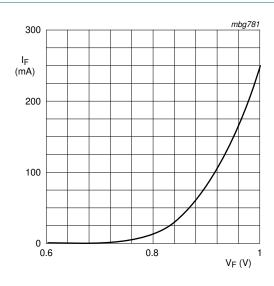
^[1] $f = 1 \text{ MHz}; V_R = 0 \text{ V}$

^[2] $t_p = 100 \mu s$; square wave; $T_j = 25 \, ^{\circ} C$ before surge



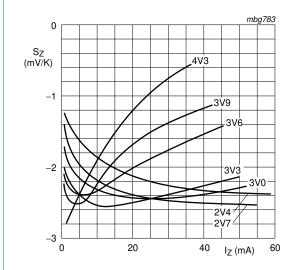
- (1) $T_j = 25 \,^{\circ}\text{C}$ (before surge)
- (2) $T_i = 150 \, ^{\circ}\text{C}$ (before surge)

Fig 1. Non-repetitive peak reverse power dissipation as a function of pulse duration; maximum values



T_i = 25 °C

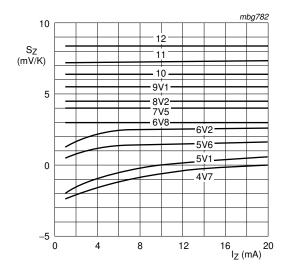
Fig 2. Forward current as a function of forward voltage; typical values



BZX84-A/B/C2V4 to BZX84-A/B/C4V3

 $T_i = 25 \,^{\circ}\text{C}$ to 150 $^{\circ}\text{C}$

Fig 3. Temperature coefficient as a function of working current; typical values



BZX84-A/B/C4V7 to BZX84-A/B/C12

 $T_i = 25 \,^{\circ}\text{C}$ to 150 $^{\circ}\text{C}$

Fig 4. Temperature coefficient as a function of working current; typical values

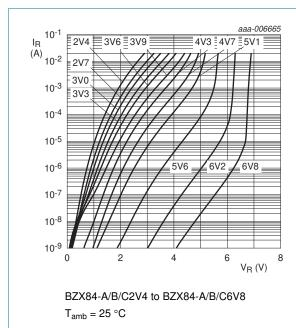
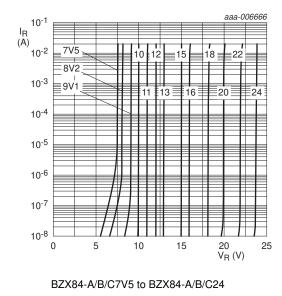
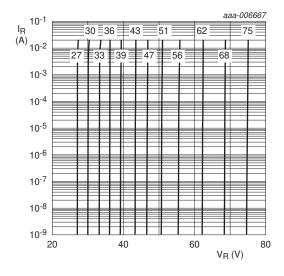


Fig 5. Reverse current as a function of reverse voltage; typical values



T_{amb} = 25 °C

Fig 6. Reverse current as a function of reverse voltage; typical values



BZX84-A/B/C27 to BZX84-A/B/C75

 $T_{amb} = 25 \, ^{\circ}C$

Fig 7. Reverse current as a function of reverse voltage; typical values

8. Test information

8.1 Quality information

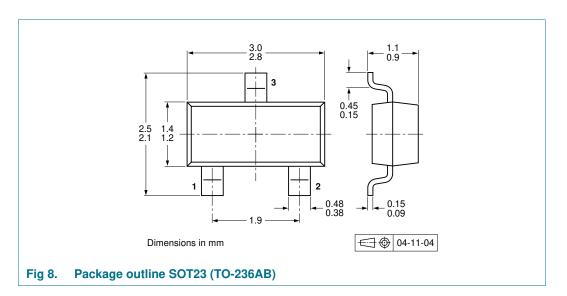
This product has been qualified in accordance with the Automotive Electronics Council (AEC) standard *Q101 - Stress test qualification for discrete semiconductors*, and is suitable for use in automotive applications.

BZX84_SER

All information provided in this document is subject to legal disclaimers.

© NXP Semiconductors N.V. 2014. All rights reserved.

9. Package outline



10. Packing information

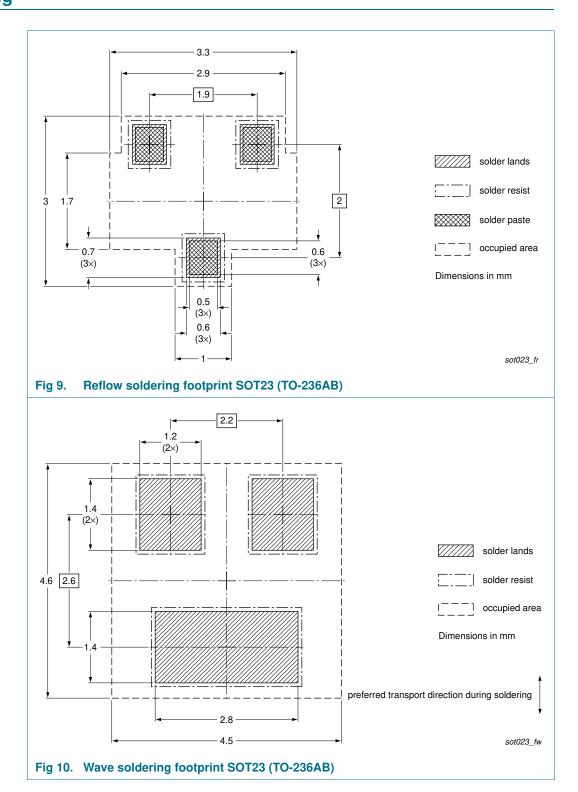
Table 10. Packing methods

The indicated -xxx are the last three digits of the 12NC ordering code.[1]

Type number	Package	Description	Packing quantity		
			3000	10000	
BZX84 series ^[2]	SOT23 (TO-236AB)	4 mm pitch, 8 mm tape and reel	-215	-235	

- [1] For further information and the availability of packing methods, see $\underline{\text{Section } 14}$.
- [2] The series includes 37 breakdown voltages with nominal working voltages from 2.4 V to 75 V and ± 1 %, ± 2 % and ± 5 % tolerances.

11. Soldering



12. Revision history

Table 11. Revision history

Document ID	Release date	Data sheet status	Change notice	Supersedes
BZX84_SER v.6	20140306	Product data sheet	-	BZX84_SER v.5
Modifications:	Descriptive tit	le of the document correcte	ed	
BZX84_SER v.5	20130918	Product data sheet	-	BZX84_SER v.4
BZX84_SER v.4	20130322	Product data sheet	-	BZX84_SERIES v.3
BZX84_SERIES v.3	20030410	Product data sheet	-	BZX84 v.2
BZX84 v.2	19990518	Product specification	-	BZX84 v.1
BZX84 v.1	19960426	Product specification	-	-

13. Legal information

13.1 Data sheet status

Document status[1][2]	Product status[3]	Definition
Objective [short] data sheet	Development	This document contains data from the objective specification for product development.
Preliminary [short] data sheet	Qualification	This document contains data from the preliminary specification.
Product [short] data sheet	Production	This document contains the product specification.

- [1] Please consult the most recently issued document before initiating or completing a design.
- [2] The term 'short data sheet' is explained in section "Definitions"
- [3] The product status of device(s) described in this document may have changed since this document was published and may differ in case of multiple devices. The latest product status information is available on the Internet at URL http://www.nxp.com.

13.2 Definitions

Draft — The document is a draft version only. The content is still under internal review and subject to formal approval, which may result in modifications or additions. NXP Semiconductors does not give any representations or warranties as to the accuracy or completeness of information included herein and shall have no liability for the consequences of use of such information.

Short data sheet — A short data sheet is an extract from a full data sheet with the same product type number(s) and title. A short data sheet is intended for quick reference only and should not be relied upon to contain detailed and full information. For detailed and full information see the relevant full data sheet, which is available on request via the local NXP Semiconductors sales office. In case of any inconsistency or conflict with the short data sheet, the full data sheet shall prevail.

Product specification — The information and data provided in a Product data sheet shall define the specification of the product as agreed between NXP Semiconductors and its customer, unless NXP Semiconductors and customer have explicitly agreed otherwise in writing. In no event however, shall an agreement be valid in which the NXP Semiconductors product is deemed to offer functions and qualities beyond those described in the Product data sheet.

13.3 Disclaimers

Limited warranty and liability — Information in this document is believed to be accurate and reliable. However, NXP Semiconductors does not give any representations or warranties, expressed or implied, as to the accuracy or completeness of such information and shall have no liability for the consequences of use of such information. NXP Semiconductors takes no responsibility for the content in this document if provided by an information source outside of NXP Semiconductors.

In no event shall NXP Semiconductors be liable for any indirect, incidental, punitive, special or consequential damages (including - without limitation - lost profits, lost savings, business interruption, costs related to the removal or replacement of any products or rework charges) whether or not such damages are based on tort (including negligence), warranty, breach of contract or any other legal theory.

Notwithstanding any damages that customer might incur for any reason whatsoever, NXP Semiconductors' aggregate and cumulative liability towards customer for the products described herein shall be limited in accordance with the *Terms and conditions of commercial sale* of NXP Semiconductors.

Right to make changes — NXP Semiconductors reserves the right to make changes to information published in this document, including without limitation specifications and product descriptions, at any time and without notice. This document supersedes and replaces all information supplied prior to the publication hereof.

Suitability for use in automotive applications — This NXP Semiconductors product has been qualified for use in automotive applications. Unless otherwise agreed in writing, the product is not designed, authorized or warranted to be suitable for use in life support, life-critical or safety-critical systems or equipment, nor in applications where failure or malfunction of an NXP Semiconductors product can reasonably be expected to result in personal injury, death or severe property or environmental damage. NXP Semiconductors and its suppliers accept no liability for inclusion and/or use of NXP Semiconductors products in such equipment or applications and therefore such inclusion and/or use is at the customer's own

Applications — Applications that are described herein for any of these products are for illustrative purposes only. NXP Semiconductors makes no representation or warranty that such applications will be suitable for the specified use without further testing or modification.

Customers are responsible for the design and operation of their applications and products using NXP Semiconductors products, and NXP Semiconductors accepts no liability for any assistance with applications or customer product design. It is customer's sole responsibility to determine whether the NXP Semiconductors product is suitable and fit for the customer's applications and products planned, as well as for the planned application and use of customer's third party customer(s). Customers should provide appropriate design and operating safeguards to minimize the risks associated with their applications and products.

NXP Semiconductors does not accept any liability related to any default, damage, costs or problem which is based on any weakness or default in the customer's applications or products, or the application or use by customer's third party customer(s). Customer is responsible for doing all necessary testing for the customer's applications and products using NXP Semiconductors products in order to avoid a default of the applications and the products or of the application or use by customer's third party customer(s). NXP does not accept any liability in this respect.

Limiting values — Stress above one or more limiting values (as defined in the Absolute Maximum Ratings System of IEC 60134) will cause permanent damage to the device. Limiting values are stress ratings only and (proper) operation of the device at these or any other conditions above those given in the Recommended operating conditions section (if present) or the Characteristics sections of this document is not warranted. Constant or repeated exposure to limiting values will permanently and irreversibly affect the quality and reliability of the device.

Terms and conditions of commercial sale — NXP Semiconductors products are sold subject to the general terms and conditions of commercial sale, as published at http://www.nxp.com/profile/terms, unless otherwise agreed in a valid written individual agreement. In case an individual agreement is concluded only the terms and conditions of the respective agreement shall apply. NXP Semiconductors hereby expressly objects to applying the customer's general terms and conditions with regard to the purchase of NXP Semiconductors products by customer.

BZX84_SER

All information provided in this document is subject to legal disclaimers.

© NXP Semiconductors N.V. 2014. All rights reserved.

BZX84 series

Voltage regulator diodes

No offer to sell or license — Nothing in this document may be interpreted or construed as an offer to sell products that is open for acceptance or the grant, conveyance or implication of any license under any copyrights, patents or other industrial or intellectual property rights.

Export control — This document as well as the item(s) described herein may be subject to export control regulations. Export might require a prior authorization from competent authorities.

Quick reference data — The Quick reference data is an extract of the product data given in the Limiting values and Characteristics sections of this document, and as such is not complete, exhaustive or legally binding.

Translations — A non-English (translated) version of a document is for reference only. The English version shall prevail in case of any discrepancy between the translated and English versions.

13.4 Trademarks

Notice: All referenced brands, product names, service names and trademarks are the property of their respective owners.

14. Contact information

For more information, please visit: http://www.nxp.com

For sales office addresses, please send an email to: salesaddresses@nxp.com

BZX84 series

Voltage regulator diodes

15. Contents

1	Product profile
1.1	General description
1.2	Features and benefits
1.3	Applications 1
1.4	Quick reference data 1
2	Pinning information 2
3	Ordering information 2
4	Marking 2
5	Limiting values 4
6	Thermal characteristics 4
7	Characteristics 4
8	Test information
8.1	Quality information
9	Package outline
10	Packing information 11
11	Soldering 12
12	Revision history
13	Legal information 14
13.1	Data sheet status
13.2	Definitions
13.3	Disclaimers
13.4	Trademarks15
14	Contact information 15
15	Contents 16

Please be aware that important notices concerning this document and the product(s) described herein, have been included in section 'Legal information'.