



TK32

¹/₂" Disc Temperature Limiter

Operating Temperature Range (+30°C to+250°C)

This is a temperature sensitive device, which is intended to keep a temperature below one particular value during normal operating conditions, automatically switching off the electrical circuit. This device is not self-resetting and operates with manual reset option. It prevents overheating in variety of consumer, industrial and commercial products.

This temperature limiter is available only with contacts that open as the temperature increases. The contacts may be reset by manually pushing on the reset button after the device has cooled below the open temperature calibration.

Besides its variety of standard configurations this limiter can also be customized to the specific technical needs of the customer, assuring maximum design flexibility and usage in broad range of temperature control applications.

Contact Type: Normally Closed

BASIC TECHNICAL DATA FOR TK32 (30 °C - 170 °C)

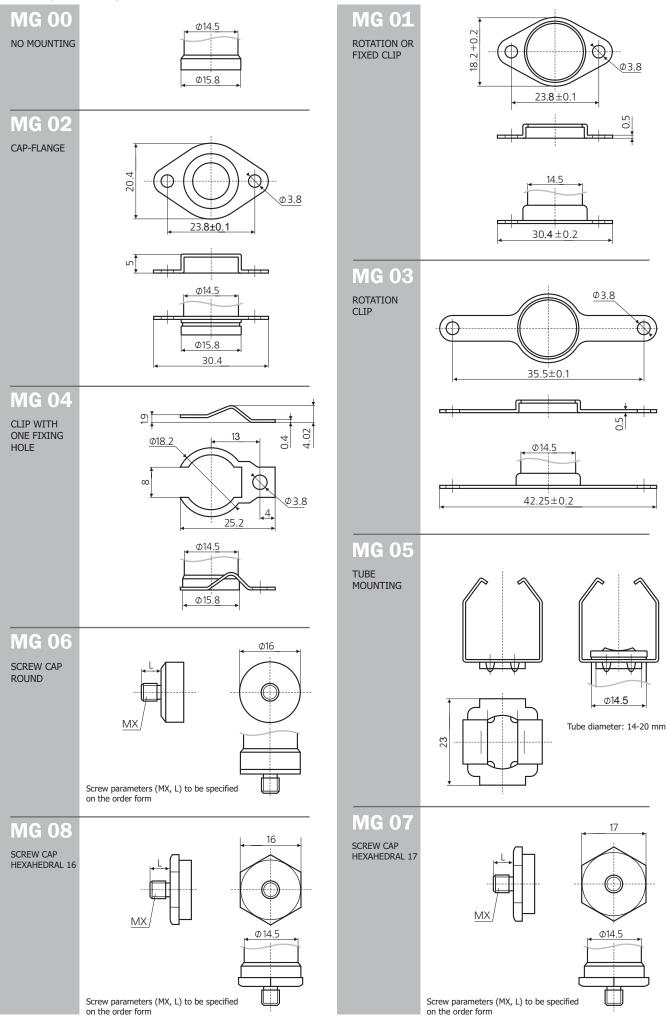
| Parameter | Value |
|---|--------------------------|
| Rated voltage, V, not more | ~250 |
| Rated current, A, at power coeff. 0,95, not more | 16 |
| Rated current, A, at power coeff. 0,6, not more | 10 |
| Number of automatic cycles, at rated current 16 A and power coeff. 0,95, not less than | 10 000 |
| Operating temperature, °C | 30 to 170 |
| Tolerance of temperature limiter operating temperature, $\%$, but not less than ${}^{0}\text{C}$ | ±3 |
| Transient resistance, Ω , not more | 0,01; 0,05 |
| Contact operating time, ms, not more | 3 |
| Electric strength of insulation, V, not less than | 1500 |
| Insulation resistance, M Ω , not less than | 50 |
| Heating speed, K/min | minimum-0,1; maximum-1,0 |
| Degrees of protection provided by enclosure | IP4X; IP64 |

BASIC TECHNICAL DATA FOR TK32 (170°C – 250°C)

| Parameter | Value |
|--|--------------------------|
| Rated voltage, V, not more | ~250 |
| Rated current, A, at power coeff. 0,95, not more | 16 |
| Rated current, A, at power coeff. 0,6, not more | 10 |
| Number of automatic cycles, at rated current 16 A and power coeff. 0,95, not less than | 10 000 |
| Operating temperature, °C | 170 to 250 |
| Tolerance of operating temperature, % | ±3;±6 |
| Transient resistance, Ω , not more | 0,05 |
| Contact operating time, ms, not more | 3 |
| Electric strength of insulation, V, not less than | 1500 |
| Insulation resistance, M Ω , not less than | 50 |
| Heating speed, K/min | minimum-0,1; maximum-1,0 |
| Degrees of protection provided by enclosure | IP4X; IP64 |

Table 1.1 (TERMINALS) T 02 T 01 (|-\phi----10 Ø1.6 0.8 35 д ф 14.5 Ø14.5 T 03 T 04 0.5 30 **((1**0-Ø1.6 8.0 5. ₽ Ø 45°↓ Ø14.5 Ø14.5 T 05 T 06 3.2 26.3 Ш Д 0.5 Ø14.5 Ø14.5 T 07 T 08 \bigcirc <u></u> 3.2 11.7 д Д 0.5 8.0 Ø14.5 Ø14.5 T 10 T 09 8.5 4 **(** 1.6 uДu 8.0 Ø14.5 Ø14.5 T 11 T 12 0.8 0.8 Ø14.5 Ø14.5 Wire standard length: 150 mm T 14 T 13 \bigcirc \mathcal{D} 8.5 Ø14.5 Wire information to be Ø14.5 specified on the order form (type; cross-section; lengths; stripping) Soldering balls

Table 1.2 (MOUNTING)

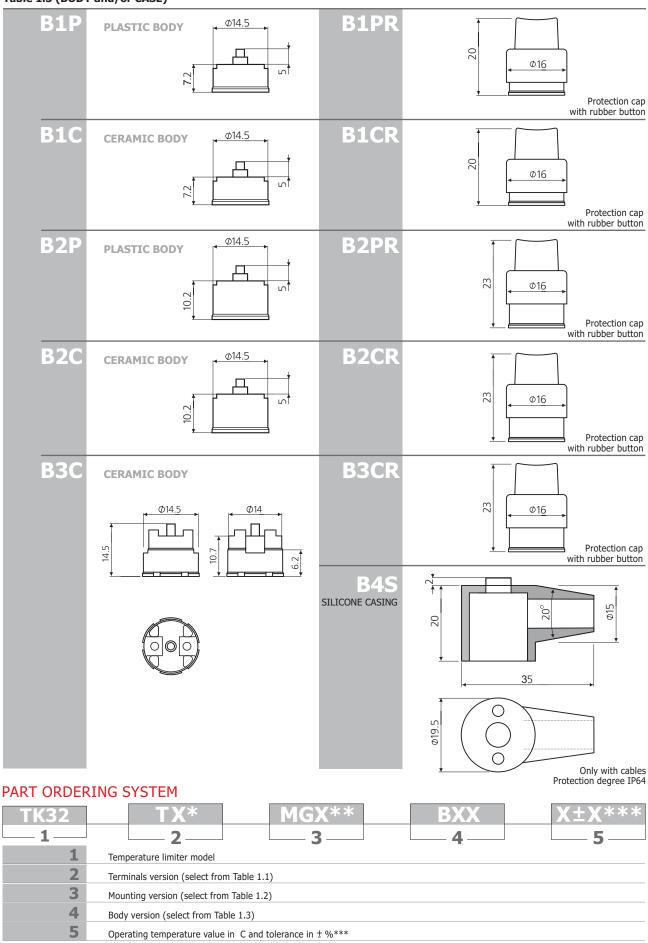


Ø3.8

0.5

17

Table 1.3 (BODY and/or CASE)



Example: TK32-T01-MG04-B2C-60±3%

*For wire terminals, lead wire parameters must be specified when placing an order: insulation type, cross-section area; ends type; lenght; etc.

^{**}For screw cap mountings, screw parameters must be specified when placing an order.

^{***}Tolerance in % or °C, whichever numerical value is bigger.





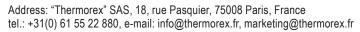












 $\label{lem:manufacturing} \begin{tabular}{ll} Manufacturing plant: "Thermorex" CJSC, 24/41 Fuchik str., 0048, Yerevan, Armenia tel.: +37410 39 58 84, 37410 34 93 51, fax: +37410 34 98 86, e-mail: info@thermorex.org, marketing@thermorex.org and the strain of the stra$

www.thermorex.org





