
FIBRE CHANNEL DUAL TRANSFORMERS For Use with 75Ω Coaxial or





- Designed for fast rise time and low baseline wander
- IC grade transfer-molded package withstands 235°C IR reflow
- Pick & Place compatible

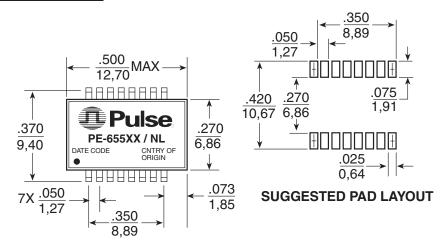
Electrical Specifications @ 25° C — Operating Temperature 0° C to 70° C										
Standard Part Number	RoHS-6 Compliant Part Number	Turns Ratio (±5%)	Primary Inductance OCL µH MIN)	Rise Time @ 20-80% (ns MAX)	C _{WW} (pF MAX)	L _L sec (μΗ MAX)	DCR (Ω MAX)	Hipot (Vrms MIN)		
PE-65506	PE-65506NL	1:1	30.0	1.6	5.0	.10	.20	2000		
PE-65507	PE-65507NL	1:1	15.0	0.8	5.0	.10	.20	2000		
PE-65508	PE-65508NL	1:1	7.5	0.5	5.0	.10	.20	2000		
PE-65510	PE-65510NL	1:1	60.0	2.0	5.5	.10	.20	2000		

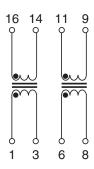
NOTE: Modules are packaged in tubes unless Tape & Reel is specified. Add the suffix "T" (such as PE-65506T) for Tape & Reel orders.

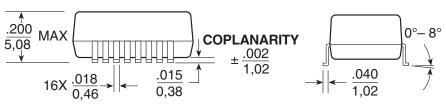
Mechanical

Schematic

PE-655XX / NL







Selection Table								
Baud Rate (MHz)	Coax Cable (75 Ω)	STP Cable (150 Ω)						
133	PE-65506	PE-65510						
266	PE-65507	PE-65506						
531	PE-65508							

Dimensions: $\frac{\text{Inches}}{\text{mm}}$ Unless otherwise specified, all tolerances are $\pm \frac{.010}{0.25}$
 Weight
 .1.0 grams

 Tape & Reel
 .600/reel

 Tube
 .40/tube

USA 858 674 8100 • Germany 49 7032 7806 0 • Singapore 65 6287 8998 • Shanghai 86 21 54643211/2 • China 86 755 33966678 • Taiwan 886 3 4641811

www.pulseeng.com A101.A (11/07)

FIBRE CHANNEL DUAL TRANSFORMERS For Use with 75 Ω Coaxial or 150 Ω STP Cable



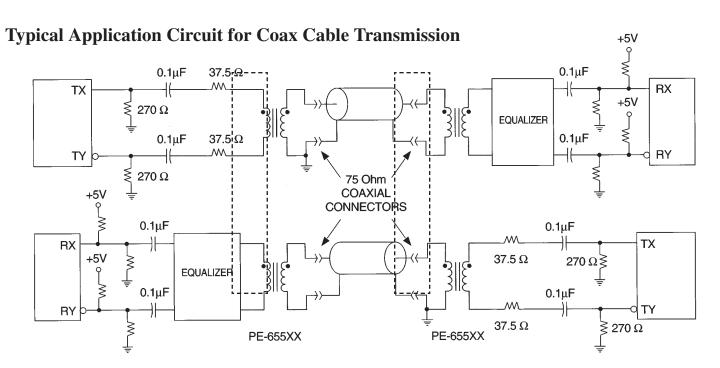
Application Notes:

Fibre channel is a bi-directional point-to-point serial data link, structured for high performance transmission. To allow low cost interconnection between supercomputers and high-end peripherals, the ANSI X3T9.5 FC-0 Committe has specified coaxial and STP cable interconnects as an alternative to optical fibre cable. Although the transmission distance through alternative cable is limited in distance, it offers a significant cost advantage over the optical fibre interface. Pulse has designed the fibre channel dual transformers specifically for point-to-point coupling to shielded twisted pair (STP) and coaxial cable. This transformer series complies with the ANSI X3T9.5 FC-0 specification over 133, 266, and 531Mbps data rates over distances of up to 100 meters on coaxial and STP cable.

The isolation transformers protect the station from static charges that may develop on the cable and prevent ground loop currents from being transferred between stations. When coaxial links are used, the transformers also provide a balance to single-ended connections between he transmitter/receiver IC and the coax. The devices have also been

designed to provide commonmode rejection within the transmission band and thus reduce the EMI. The wide bandwidth of these devices minimizes data dependent jitter by providing fast signal rise times. In addition, use of the proper transformers will provide sufficient lowend bandwidth to minimize baseline wander, another contributor to jitter. Low end bandwith is a function of the channel impedance and the primary inductance of the transformer. The selection table, on the front side of this data sheet, matches the proper transformer to the different cables and data rates. STP cable has a 150Ω characteristic impedance, while the FC-0 specification also allows the usage of RG-6, RG-58 coax and RG-179 mini-coax. Each of the coaxial cables has a 75Ω characteristic impedance.

The dual package allows connection of both the transmit and receive channels, as shown in the application circuit below. Surface mount packaging allows a cost effective solution while providing over -40dB of crosstalk attenuation out to 800MHz. The transformers are available in either tubes or Tape & Reel packaging.



For More Information:

Pulse Worldwide Headquarters 12220 World Trade Dr. San Diego, CA 92128 U.S.A. www.pulseeng.com	Pulse European Headquarters Einsteinstrasse 1 71083 Herrenberg Germany	Pulse China Headquarters B402, Shenzhen Tech-Innovation International 10th Kejinan Rd. High-Tech Industrial Park Nanshan District, Shenzen China	Pulse North China Room 1503 XinYin Building No. 888 YiShan Road Shanghai 200233 China	Pulse South Asia 150 Kampong Ampat #07-01/02 KA Centre Singapore 368324	Pulse North Asia No. 26 Kao Ching Road Yang Mei Chen Taoyuan Hsien Taiwan, R. O. C.
TEL: 858 674 8100	TEL: 49 7032 7806 0	TEL: 86 755 33966678	TEL: 86 21 54643211/2	TEL: 65 6287 8998	TEL: 886 3 4641811
FAX: 858 674 8262	FAX: 49 7032 7806 12	FAX: 86 755 33966700	FAX: 86 21 54643210	FAX: 65 6280 0080	FAX: 886 3 4641911

Performance warranty of products offered on this data sheet is limited to the parameters specified. Data is subject to change without notice. Other brand and product names mentioned herein may be trademarks or registered trademarks of their respective owners.

© Copyright, 2007. Pulse Engineering, Inc. All rights reserved.

ww.pulseeng.com A101.A (11/07)