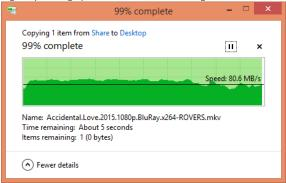
CloudShell for XU4


Affordable DIY NAS Solution for the personal cloud server application with a color LCD console. You can put a 2.5inch HDD/SSD with XU4 board in the CloudShell.

CloudShell is yet another compact way to install or assemble ODROID-XU4 using 2.2" TFT LCD (320x240) as well as IR receiver. It contains USB 3.0 to SATA bridge (Genesis GL3321G) and you can install single 2.5" SATA HDD/SDD.

- Dimension: 47 x 25 x 21 mm(assembled)
- Weight: 248g approx.
- Color: Smoky Blue and Smoky White
- CloudShell Board has IR receiver, 2.2inch 320 x 240 TFT LCD, SATA Connector, USB3.0 Connector and 30pin I/O Connector










We have two different color choices. Smoky-Blue and Smoky-White. Laser cut acrylic enclosure

Package include

- A. Top piece
- B. Bottom piece
- C. Back piece
- D. Front piece
- E. F. Side pieces
- G. 30pin GPIO Ribbon Cable (50 mm)
- H. 14 x 6 mm screws (Philips head, metal)
- I. 2 x 21 mm male-female hex PCB spacers (metal)
- J. 4 x 25mm female hex PCB spacer (metal) K. 6 x 5 mm screws (Philips head, metal)
- L. 2 x 47 mm female hex PCB spacer (metal)
- M. 4 x 5 mm Hex Nuts (metal)
- N. 4 x 3 mm screws
- O. CloudShell board with 2.2inch TFT LCD assembled
- P. USB3.0 type A-B cable(300mm)
- Q. 4 x silicon supporters
- You need a small hex bit screw driver.
- ODROID-XU4 and 2.5inch HDD are not included in the package.
- You can use the part (C) as a wrench for the hex PCB spacers.

CLOUDSHELL BOARD DETAIL



FRONT

BACK

GL3321G USB3.0 to STAT3 Bridge Controller