TOSHIBA

TOSHIBA Photointerrupter Infrared LED + Phototransistor

TLP832(F)

Electronic Equipment Such As VCRS And CD Players

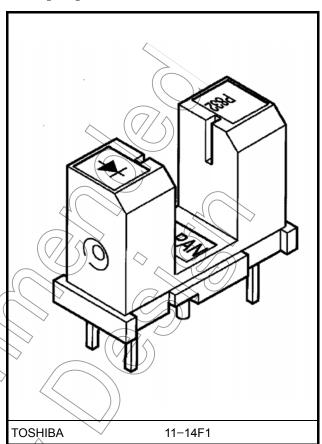
Office Equipment Such As Copiers, Printers And Fax Machines

Automatic Vending Machines

Various Position Detection Sensors

The TLP832(F) photointerrupter consists of a GaAs infrared LED and an Si phototransistor. Housed in a short- lead package, this device is ideal for automatic mounting.

- Designed for direct mounting on printed circuit boards (positioning pins included).
- Short leads enabling automatic mounting: Lead length 3.4mm ± 0.3mm
- Board thickness: 1.6mm or less
- Gap: 5mm
- Resolution: Slit width = 0.5mm
- High current transfer ratio: $I_C/I_F = 5\%$ (min)
- High temperature operation: $T_{opr} = 95$ °C (max)
- High response speed: t_r , $t_f = 15 \mu s$ (typ.)
- Detector impermeable to visible light
- package material: Polybutylene terephthalate (UL94V-0, black)



Weight: 0.58 g (typ.)

Absolute Maximum Ratings (Ta = 25°C)

Characteristic			Symbol	Rating	Unit	
	Forward current		١ _F	50	mA	
LED	Forward current derating	25°C < Ta ≤ 85°C	ΔI _F / °C	-0.33	mA / °C	
		Ta > 85°C		-2		
	Reverse voltage		VR	5	V	
Detector	Collector-emitter voltage		V _{CEO}	35	V	
	Emitter-collector voltage		V _{ECO}	5	V	
	Collector power dissipation		PC	75	mW <	
	Collector power dissipation derating (Ta > 25°C)		ΔP _C /°C	-1	mW / °C	
	Collector current		Ι _C	50	mA	
Operating temperature		T _{opr}	-30 to 95	°¢		
Storage temperature		T _{stg}	-40 to 100	°C		
Soldering temperature (5 s) (Note 1)		T _{sol}	260	((^¢ \$)	\sim (\bigcirc)	

Note: Using continuously under heavy loads (e.g. the application of high temperature/current/voltage and the significant change in temperature, etc.) may cause this product to decrease in the reliability significantly even if the operating conditions (i.e. operating temperature/current/voltage, etc.) are within the absolute maximum ratings and the operating ranges.

Please design the appropriate reliability upon reviewing the Toshiba Semiconductor Reliability Handbook ("Handling Precautions"/"Derating Concept and Methods") and individual reliability data (i.e. reliability test report and estimated failure rate, etc).

Note 1: At the location of 1.5mm from the resin package bottom

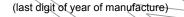
Markings

Monthly lot number



Month of manufacture (January to December denoted by letters A to L respectively)

Year of manufacture



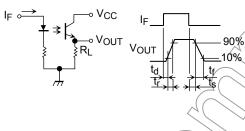
Operating Ranges

Characteristic	Symbol	Min	Тур.	Max	Unit
Supply voltage		_	5	24	V
Forward current	⊫	_	_	25	mA
Operating temperature	Topr	-10	_	75	°C

Optical And Electrical Characteristics (Ta = 25°C)

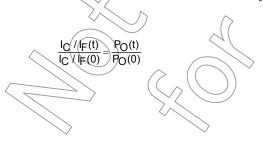
	Characteristic	Symbol	Test Condition	Min	Тур.	Max	Unit
LED	Forward voltage	V _F	I _F = 10mA	1.00	1.15	1.30	V
	Reverse current	I _R	V _R = 5V	_	_	10	μA
	Peak emission wavelength	λP	I _F = 10mA	X	940	_	nm
Detector	Dark current	I _D (I _{CEO})	V _{CE} = 24V, I _F = 0	Ê	<u> </u>	0.1	μA
	Peak sensitivity wavelength	λP	(870	_	nm
Coupled	Current transfer ratio	I _C / I _F	V _{CE} = 2V, I _F = 10mA	/ 5))	_	100	%
	Collector-emitter saturation voltage	V _{CE (sat)}	I _F = 20mA, I _C = 0.5mA		0.1	0.35	V
	Rise time	tr	V _{CC} = 5V, I _C = 1mA,	У —	15	50	μS
	Fall time	t _f	$R_L = 1k\Omega$ (Note 2)	_	15	50	

(Note 2): Switching time measurement circuit and waveform



Precautions

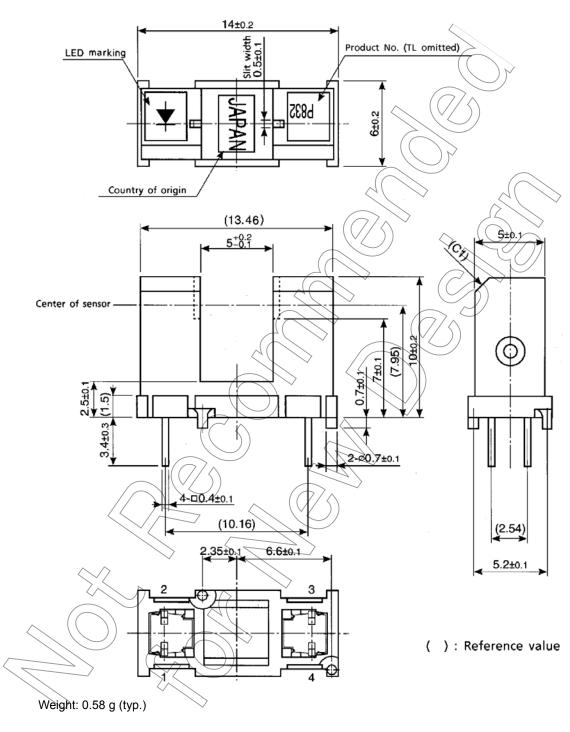
- 1. When removing flux with chemicals after soldering, clean only the soldered part of the leads. Do not immerse the entire package in the cleaning solvent. Chemical residue on the LED emitter or the phototransistor may adversely affect the optical characteristics of the device and may drastically reduce the conversion efficiency.
- 2. Care must taken in relation to the environment in which the device is to be installed.
- Oil or chemicals may cause the package to melt or crack.
- 3. Mount the device on a level surface.
- 4. Keep the device away from external light. Although the phototransistor is of low optical sensitivity, the device may malfunction if external light with a wavelength of 700 nm or more is allowed to impinge on it.
- 5. Conversion efficiency falls over time due to the current which flows in the infrared LED. When designing a circuit, take into account this change in conversion efficiency over time. The ratio of fluctuation in conversion efficiency to fluctuation in infrared LED optical output is 1:1.



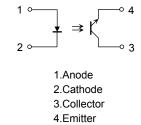
Package Dimensions

11-14F1

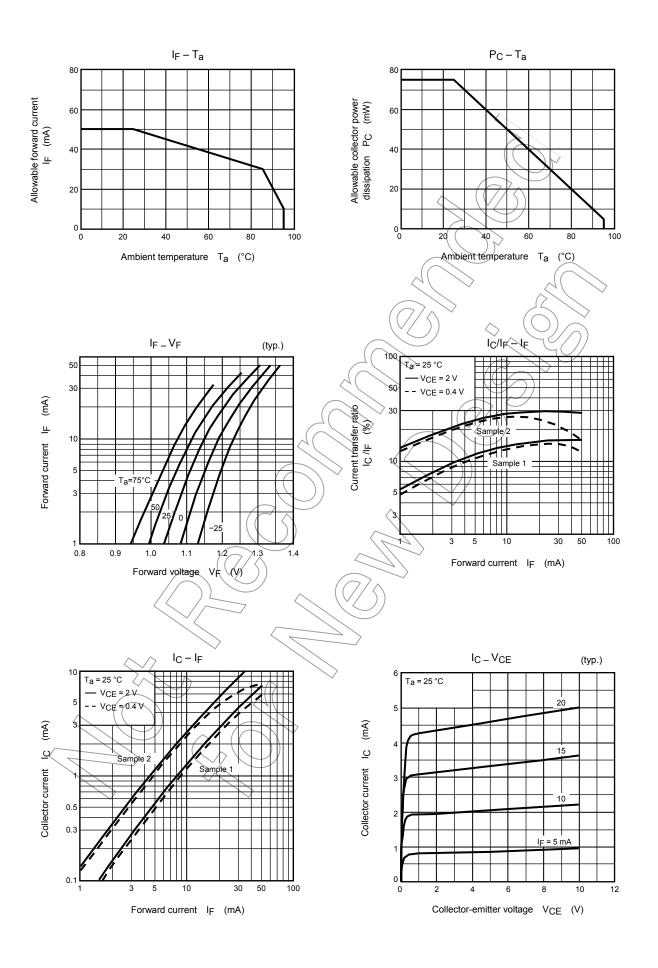
Unit: mm



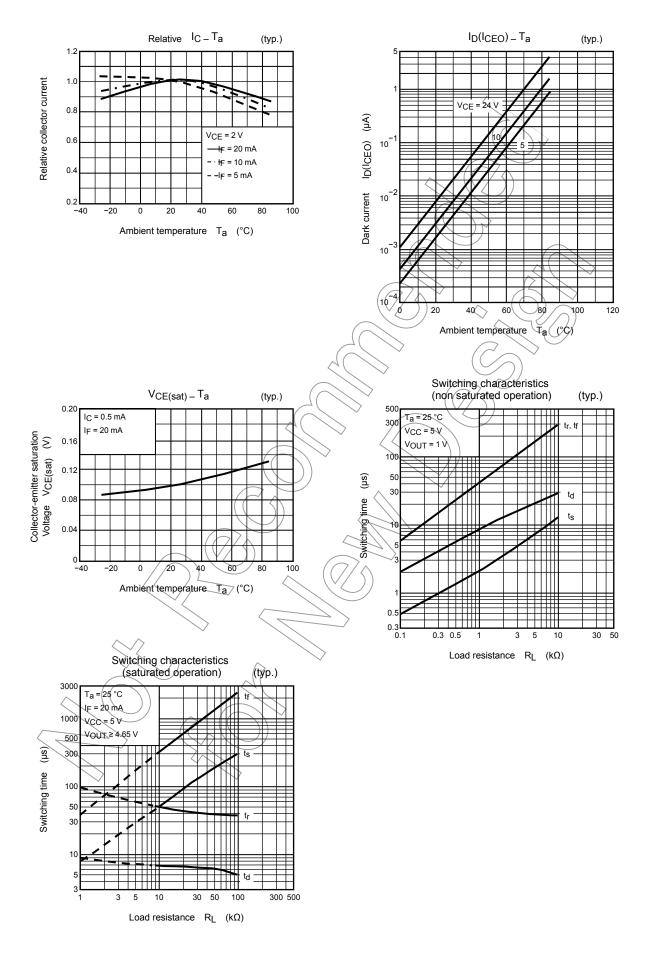
Pin Connection

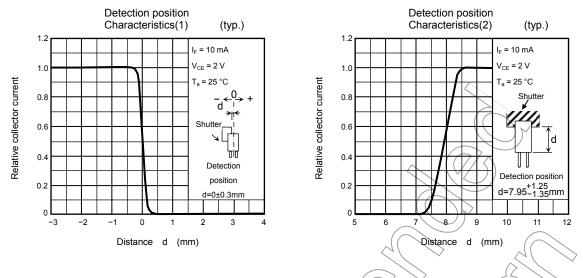


TOSHIBA



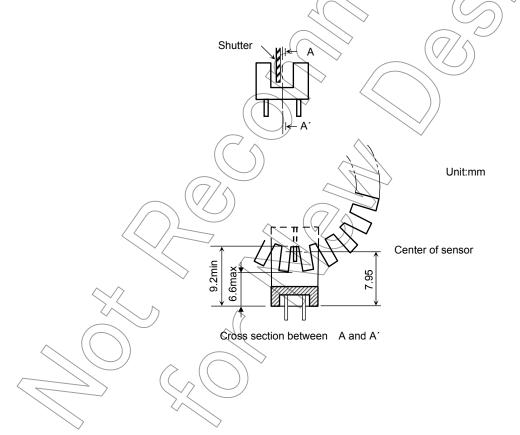
TOSHIBA





Relative Positioning Of Shutter And Device

For normal operation position the shutter and the device as shown in the figure below. By considering the device's detection direction characteristic and switching time, determine the shutter slit width and pitch.



RESTRICTIONS ON PRODUCT USE

- Toshiba Corporation, and its subsidiaries and affiliates (collectively "TOSHIBA"), reserve the right to make changes to the information in this document, and related hardware, software and systems (collectively "Product") without notice.
- This document and any information herein may not be reproduced without prior written permission from TOSHIBA. Even with TOSHIBA's written permission, reproduction is permissible only if reproduction is without alteration/omission.
- Though TOSHIBA works continually to improve Product's quality and reliability, Product can malfunction or fail. Customers are responsible for complying with safety standards and for providing adequate designs and safeguards for their hardware, software and systems which minimize risk and avoid situations in which a malfunction or failure of Product could cause loss of human life, bodily injury or damage to property, including data loss or corruption. Before creating and producing designs and using, customers must also refer to and comply with (a) the latest versions of all relevant TOSHIBA information, including without limitation, this document, the specifications, the data sheets and application notes for Product and the precautions and conditions set forth in the "TOSHIBA Semiconductor Reliability Handbook" and (b) the instructions for the application that Product will be used with or for. Customers are solely responsible for all aspects of their own product design or applications, including but not limited to (a) determining the appropriateness of the use of this Product in such design or applications; (b) evaluating and determining the applicability of any information contained in this document, or in charts, diagrams, programs, algorithms, sample application circuits, or any other referenced documents; and (c) validating all operating parameters for such designs and applications. TOSHIBA ASSUMES NO LIABILITY FOR CUSTOMERS' PRODUCT DESIGN OR APPLICATIONS.
- Product is intended for use in general electronics applications (e.g., computers, personal equipment, office equipment, measuring equipment, industrial robots and home electronics applications or for specific applications as expressly stated in this document.
 Product is neither intended nor warranted for use in equipment or systems that require extraordinarily high levels of quality and/or reliability and/or a malfunction or failure of which may cause loss of human life bodily injury, serious property damage or serious public impact ("Unintended Use"). Unintended Use includes, without limitation, equipment used in nuclear facilities, equipment used in the aerospace industry, medical equipment, equipment used for automobiles, trains, ships and other transportation, traffic signaling equipment, equipment used to control combustions or explosions, safety devices, elevators and escalators, devices related to electric power, and equipment used in finance-related fields. Do not use Product for Unintended Use unless specifically permitted in this document.
- · Do not disassemble, analyze, reverse-engineer, alter, modify, translate or copy Product, whether in whole or in part.
- Product shall not be used for or incorporated into any products or systems whose manufacture, use, or sale is prohibited under any
 applicable laws or regulations.
- The information contained herein is presented only as guidance for Product use. No responsibility is assumed by TOSHIBA for any
 infringement of patents or any other intellectual property rights of third parties that may result from the use of Product. No license to
 any intellectual property right is granted by this document, whether express or implied, by estoppel or otherwise.
- ABSENT A WRITTEN SIGNED AGREEMENT, EXCEPT AS PROVIDED IN THE RELEVANT TERMS AND CONDITIONS OF SALE FOR PRODUCT, AND TO THE MAXIMUM EXTENT ALLOWABLE BY LAW, TOSHIBA (1) ASSUMES NO LIABILITY WHATSOEVER, INCLUDING WITHOUT LIMITATION, INDIRECT, CONSEQUENTIAL, SPECIAL, OR INCIDENTAL DAMAGES OR LOSS, INCLUDING WITHOUT LIMITATION, LOSS OF PROFITS, LOSS OF OPPORTUNITIES, BUSINESS INTERRUPTION AND LOSS OF DATA, AND (2) DISCLAIMS ANY AND ALL EXPRESS OR IMPLIED WARRANTIES AND CONDITIONS RELATED TO SALE, USE OF PRODUCT, OR INFORMATION, INCLUDING WARRANTIES OR CONDITIONS OF MERCHANTABILITY, FITNESS FOR A PARTICULAR PURPOSE, ACCURACY OF INFORMATION, OR NONINFRINGEMENT.
- GaAs (Gallium Arsenide) is used in Product. GaAs is harmful to humans if consumed or absorbed, whether in the form of dust or vapor. Handle with care and do not break, cut, crush, grind, dissolve chemically or otherwise expose GaAs in Product.
- Do not use or otherwise make available Product or related software or technology for any military purposes, including without
 limitation, for the design, development, use, stockpiling or manufacturing of nuclear, chemical, or biological weapons or missile
 technology products (mass destruction weapons). Product and related software and technology may be controlled under the
 Japanese Foreign Exchange and Foreign Trade Law and the U.S. Export Administration Regulations. Export and re-export of Product
 or related software or technology are strictly prohibited except in compliance with all applicable export laws and regulations.
- Please contact your TOSHIBA sales representative for details as to environmental matters such as the RoHS compatibility of Product. Please use Product in compliance with all applicable laws and regulations that regulate the inclusion or use of controlled substances, including without limitation, the EU RoHS Directive. TOSHIBA assumes no liability for damages or losses occurring as a result of noncompliance with applicable laws and regulations.